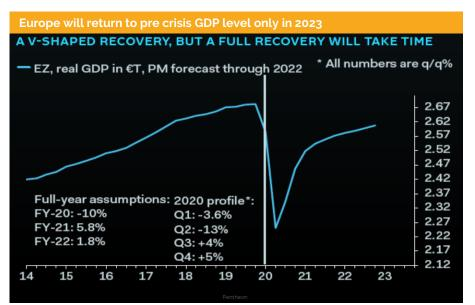






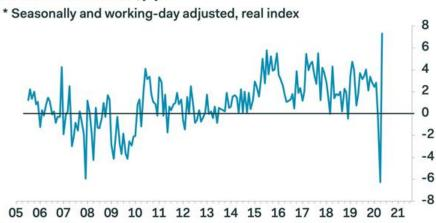
Macro Update: Leading indicators surprise with a strong rebound

- The latest PMI data shows further improvement. Economists stick to their negative outlook while markets keep rising. We would argue that markets might be ahead of the actual reality, but leading indicators tell us that the future is less dark than the latest OECD and IMF forecasts.
- ❖ For more than 3 times in a row an upward sloping PMI data used to be a pretty good indicator for predicting an acceleration of economic activity over the next g-18 months. As we have argued in the past this survey might be distorted due to the pandemic situation. We would at least give them the benefit of the doubt it looks like a U-shape recovery.
- ❖ However, this is all under the assumption that a 2nd completed lookdown can be avoided. COVID-19 hotspots like the US, Brazil, India, the Balkan and Russia are scary, but the 2nd lockdown is not expected in any of these regions. Having said that, local temporary lockdowns must be expected, but their impact on the global recovery should be minor.
- The latest export figures from South Korea were very strong. This is another good leading indicator, but surprising for most economists.



Very strong rebound in German retail sales





Source: Pantheon Macroeconomics

- The consumer data from the US was expectedly strong, while in Germany we see a very similar (but unexpected) recovery of consumer demand.
- The latest German retail sales, which were very strong and indicating that the German consumers have followed their French counterparties as the economy was reopened and people went on a shopping spree.
- ❖ We therefore expect that the US GDP pre-crisis level will be reached during Q4 2021, while the latest consensus states that it will take much longer period of time for Europe. However, we derive from the latest stimulus packages and the mentioned PMI surveys the fact that consensus is too pessimistic.
- In the Eurozone the further spread of COVID-19 is under control so far. If the rescue fund will be established and the ECB keeps its loose monetary stance, we might see Europe reaching the pre-crisis level during 2022.
- A key risk is back on the agenda a hard Brexit. The latest negotiation round with the European Union has been stopped without reaching any breakthrough.



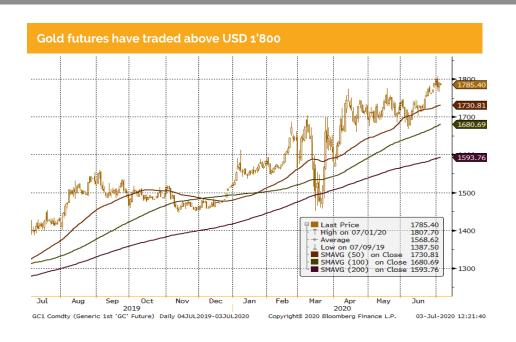
Market Overview: Currencies, Commodities, Equity & Bond Indices

Bonds	Jul-20	YTD 2020
Bloomberg Barclays Global-Aggregate TR	1.31%	-3.41%
Bloomberg Barclays Euro Aggregate Corporate TR	0.25%	-0.95%
Bloomberg Barclays Pan-European High Yield TR	0.56%	-5.29%
Bloomberg Barclays US Corporate High Yield TR	1.23%	-2.62%
Bloomberg Barclays Asia USD High Yield TR	0.79%	-0.24%
Bloomberg Barclays Global High Yield TR	0.56%	-5.29%
JPM Emerging Market Global Bond	1.34%	-0.55%

Equities	Jul-20	YTD 2020
NASDAQ 100 Stock Index	4.42%	22.06%
S&P 500 Index	2.59%	-0.58%
MSCI World Index	2.87%	-2.76%
MSCI Emerging Markets Index	6.79%	-3.57%
EURO STOXX 50 Price EUR	2.65%	-9.63%
SMI	1.28%	-1.09%
DAX	2.22%	-5.01%
FTSE 100	0.69%	-16.21%
Hong Kong Hang Seng Index	7.19%	-5.53%
Shanghai Shenzhen CSI 300 A-Shares	12.89%	15.97%
Nikkei 225	1.47%	-3.34%

Commodities	Jul-20	YTD 2020
Gold	-0.25%	17.08%
Copper	1.93%	-1.11%
WTI	3.46%	-33.46%
BRENT	4.74%	-34.70%
Bloomberg Comodity Index	1.54%	-18.16%

Currencies	Jul-20	YTD 2020
EURCHF	0.05%	-1.85%
CHFUSD	0.39%	2.51%
CHFGBP	-0.47%	8.61%
EURUSD	0.43%	0.62%
EURGBP	-0.43%	6.59%
GBPUSD	0.85%	-5.64%
EURRUB	1.26%	16.50%
USDRUB	0.00%	4.50%



- Gold keeps moving up due to a minor selloff in risky assets driven by the fear of a 2nd lockdown provoked by an acceleration of new COVID-19 cases in the US.
- In June emerging market equites and European equities have outperformed US equities, partially driven by money flow from the US into the oversee investments.
- ❖ Year to date US equities have been led by tech stocks, that outperformed the rest of the world. The 2nd best region was China, where A-Shares driven by retail investors have risen around 9%.



Investment Outlook: Is positive PMI data misleading?

Liquidity

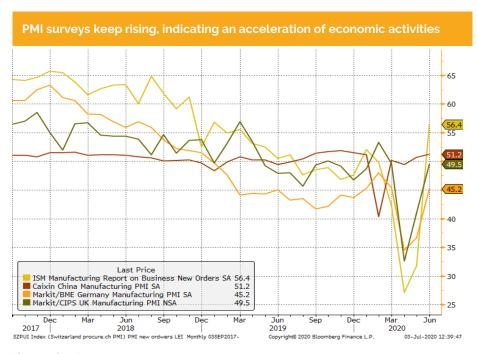
- The Swiss National Bank keeps intervening to weaken the Swiss franc against the euro although we se simultaneously a strengthening against USD.
- The EUR lost against the dollar and was flat against the Swiss franc. Short-term we might see a further strengthening driven by capital flows from the US to the Eurozone.
- ❖ The USD has strengthened against the Euro and the pound during the 2nd half of June due to the temporally risk-off mode. The DXY (USD strength) index has started to move slightly down since the end of June as the risk appetite has risen together with US equities.

Equities

- Emerging market equites have risen strongly due to a weaker dollar and a better economic outlook. We believe that the reason for that is the latest PMI and retail sales data.
- European equities driven by the reopening of the economy have risen sharply over the last two weeks as well, while the S&P 500 consolidated above its support area of around 2'800 to 3'000 points.
- Global equity markets supported by fiscal and monetary stimulus continue to perform well. However a correction can occur anytime. We would use such an event to slightly increase our allocation in equities.
- We still cannot find any euphoria among professional investors. They keep chasing the rally and are underperforming retail investors.

Fixed Income

- Corporate bonds were trading in a narrow trading range. We still consider the actual spreads as attractive. We preferer US high yields over US equities.
- Some fallen angels have strongly outperformed after the their rating were cut. We reckon that fallen angels benefit not only from the Fed bond buying program, but also from a lot of professional corporate bond managers, who have bought them as the normal selling pressure on fallen angels is distorted due to the Fed loose monetary policy.



Alternative Investments

- Gold: The gold price might have entered a new trading range of around 1'750 to 1'800. For the first time since 2011 gold has traded above USD 1'800 per ounce for a short time period. The mid-term outlook is still positive, and we might see soon another break of the 1'800 level.
- REITs: European residential REITs trade slightly higher than two weeks ago. Commercial REITs still struggle with after-lockdown limitations and COVID-19 pandemic.
- Oil: WTI futures are now trading around USD 40 per barrel. Besides the decision of the OPEC+ to prolong the production cut for another month we see more and more US fracking producers shutting down their businesses.



Emerging markets

1 / 011 0 / 1/01

Bond

*

**

**

Price D

We appreciate your interest.

Full scope of information is available for our clients.

These Bond Recommendations (hereafter «BR») are provided for information purposes only and for the use by the recipient.

Disclaimer

This document was produced by Blackfort Capital AG (hereafter «BF») with the greatest of care and to the best of its knowledge and belief. Although information and data contained in this document originate from sources that are deemed to be reliable, no guarantee is offered regarding the accuracy or completeness. Therefore, BF does not accept any liability for losses that might occur through the use of this information. The BR does not purport to contain all of the information that may be required to evaluate all of the factors that would be relevant to a recipient considering entering into any transaction and any recipient hereof should conduct its own investigation and analysis. In addition, the BR includes certain projections and forward-looking statements are subject to significant business, economic and competitive uncertainties and contingencies, many of which are beyond the control. Accordingly, there can be no assurance that such projections and forward-looking statements will be realised. The actual results may vary from the anticipated results and such variations may be material. No representations or warranties are made as to the accuracy or reasonableness of such assumptions or the projections or forward-looking statements based thereon. This document is

expressly not intended for persons who, due to their nationality or place of residence, are not permitted access to such

information under local law. It may not be reproduced either in part or in full without the written permission of BF.

ny. The hotels,

of its nterest

Chinese

nand in utes up

al risks. Ianced

natured o cover

ore, its 54% to



Bond

Price D

We appreciate your interest.

Full scope of information is available for our clients.

Disclaimer

These Bond Recommendations (hereafter «BR») are provided for information purposes only and for the use by the recipient. This document was produced by Blackfort Capital AG (hereafter «BF») with the greatest of care and to the best of its knowledge and belief. Although information and data contained in this document originate from sources that are deemed to be reliable, no guarantee is offered regarding the accuracy or completeness. Therefore, BF does not accept any liability for losses that might occur through the use of this information. The BR does not purport to contain all of the information that may be required to evaluate all of the factors that would be relevant to a recipient considering entering into any transaction and any recipient hereof should conduct its own investigation and analysis. In addition, the BR includes certain projections and forward-looking statements. Such projections and forward-looking statements are subject to significant business, economic and competitive uncertainties and contingencies, many of which are beyond the control. Accordingly, there can be no assurance that such projections and forward-looking statements will be realised. The actual results may vary from the anticipated results and such variations may be material. No representations or warranties are made as to the accuracy or reasonableness of such assumptions or the projections or forward-looking statements based thereon. This document is strated expressly not intended for persons who, due to their nationality or place of residence, are not permitted access to such information under local law. It may not be reproduced either in part or in full without the written permission of BF.

mpany d holds

- 47%. icare) -

owned anking).

erseas as less

platility, lthcare ng and

in new

rt-term e is no over all



Bond

Price D

We appreciate your interest.

Full scope of information is available for our clients.

Disclaimer

These Bond Recommendations (hereafter «BR») are provided for information purposes only and for the use by the recipient. This document was produced by Blackfort Capital AG (hereafter «BF») with the greatest of care and to the best of its knowledge and belief. Although information and data contained in this document originate from sources that are deemed to be reliable, no guarantee is offered regarding the accuracy or completeness. Therefore, BF does not accept any liability for losses that might occur through the use of this information. The BR does not purport to contain all of the information that may be required to evaluate all of the factors that would be relevant to a recipient considering entering into any transaction pments and any recipient hereof should conduct its own investigation and analysis. In addition, the BR includes certain projections and forward-looking statements. Such projections and forward-looking statements are subject to significant business, economic and competitive uncertainties and contingencies, many of which are beyond the control. Accordingly, there can be no assurance that such projections and forward-looking statements will be realised. The actual results may vary from the g coal anticipated results and such variations may be material. No representations or warranties are made as to the accuracy or reasonableness of such assumptions or the projections or forward-looking statements based thereon. This document is expressly not intended for persons who, due to their nationality or place of residence, are not permitted access to such information under local law. It may not be reproduced either in part or in full without the written permission of BF.

mining, ld, and

's sales copper

ca and

perate

nt QB2 crease

nancial vidend capital

prices ars and



US Equity

Equity

.

٠

We appreciate your interest.

Full scope of information is available for our clients.

Disclaimer

- - - 1 1: - : - - - ft

These Bond Recommendations (hereafter «BR») are provided for information purposes only and for the use by the recipient. This document was produced by Blackfort Capital AG (hereafter «BF») with the greatest of care and to the best of its knowledge and belief. Although information and data contained in this document originate from sources that are deemed to be reliable, no guarantee is offered regarding the accuracy or completeness. Therefore, BF does not accept any liability for losses that might occur through the use of this information. The BR does not purport to contain all of the information that may be required to evaluate all of the factors that would be relevant to a recipient considering entering into any transaction and any recipient hereof should conduct its own investigation and analysis. In addition, the BR includes certain projections and forward-looking statements. Such projections and forward-looking statements are subject to significant business, economic and competitive uncertainties and contingencies, many of which are beyond the control. Accordingly, there can be no assurance that such projections and forward-looking statements will be realised. The actual results may vary from the anticipated results and such variations may be material. No representations or warranties are made as to the accuracy or reasonableness of such assumptions or the projections or forward-looking statements based thereon. This document is expressly not intended for persons who, due to their nationality or place of residence, are not permitted access to such information under local law. It may not be reproduced either in part or in full without the written permission of BF.

various tely 90%

software plication pls.

r base is xpected

storage revenue 20. making

annuity-

ets but is of high-

ars) and fect the

Price [

250 +265.02%

200

150

100 +46.01%

Sep '17

В

Added

Indust

Financi Basic N

Remov

Issuer
BNP PARIBA
MMK INTL
NATIONWII
SANTANDE

We appreciate your interest.

Full scope of information is available for our clients.

Disclaimer

These Bond Recommendations (hereafter «BR») are provided for information purposes only and for the use by the recipient. This document was produced by Blackfort Capital AG (hereafter «BF») with the greatest of care and to the best of its knowledge and belief. Although information and data contained in this document originate from sources that are deemed to be reliable, no guarantee is offered regarding the accuracy or completeness. Therefore, BF does not accept any liability for losses that might occur through the use of this information. The BR does not purport to contain all of the information that may be required to evaluate all of the factors that would be relevant to a recipient considering entering into any transaction and any recipient hereof should conduct its own investigation and analysis. In addition, the BR includes certain projections and forward-looking statements. Such projections and forward-looking statements are subject to significant business, economic and competitive uncertainties and contingencies, many of which are beyond the control. Accordingly, there can be no assurance that such projections and forward-looking statements will be realised. The actual results may vary from the anticipated results and such variations may be material. No representations or warranties are made as to the accuracy or reasonableness of such assumptions or the projections or forward-looking statements based thereon. This document is expressly not intended for persons who, due to their nationality or place of residence, are not permitted access to such information under local law. It may not be reproduced either in part or in full without the written permission of BF.

untry

CN CA

Count

RU GB GB

LW15 AQ10 BK19 AX44 AT55 AO14 AR71 ZP730 AO54 AQ34 BJ760

AO54 AQ34 BJ765 ZQ77 AM4: ZS27: UV42 EK14 BJ818 BJ918 JK797 AM2: ZQ34 EJ375 EJ856

BJ918 JK797 AM2; ZQ34 EJ375 ZP62 LW85 BG16 ZS48 LW35 EC15 AW4(BH96 US34 AW9 AZ29 AS34 BG24 AM9 ZR79 ZR79 ZR79 AG17

ZS639 AP83 EJ529 EJ485

We appreciate your interest.

Full scope of information is available for our clients.

Disclaimer

These Bond Recommendations (hereafter «BR») are provided for information purposes only and for the use by the recipient. This document was produced by Blackfort Capital AG (hereafter «BF») with the greatest of care and to the best of its knowledge and belief. Although information and data contained in this document originate from sources that are deemed to be reliable, no guarantee is offered regarding the accuracy or completeness. Therefore, BF does not accept any liability for losses that might occur through the use of this information. The BR does not purport to contain all of the information that may be required to evaluate all of the factors that would be relevant to a recipient considering entering into any transaction and any recipient hereof should conduct its own investigation and analysis. In addition, the BR includes certain projections and forward-looking statements are subject to significant business, economic and competitive uncertainties and contingencies, many of which are beyond the control. Accordingly, there can be no assurance that such projections and forward-looking statements will be realised. The actual results may vary from the anticipated results and such variations may be material. No representations or warranties are made as to the accuracy or reasonableness of such assumptions or the projections or forward-looking statements based thereon. This document is expressly not intended for persons who, due to their nationality or place of residence, are not permitted access to such information under local law. It may not be reproduced either in part or in full without the written permission of BF.

RU CN CN IN ID GB KZ

AM25

ZQ76 AM26

We appreciate your interest.

Full scope of information is available for our clients.

Disclaimer

ZQ92 AN46

LW23

QJ57 US44 AQ34 EK01 AN08

We appreciate your interest.

Full scope of information is available for our clients.

Disclaimer

We appreciate your interest.

Full scope of information is available for our clients.

Disclaimer

AF275 AO76 QZ99 EK246

QJ369 BJ448 BJ733 US57 BJ769 AO35 QZ66 AP94

EK790

AP32

AM15

EK290

BJ300 AN53

BJ810 AU87

JK919

AW89

UV31

AN87

DK210 QZ08 AL020 EK264 AN15 BJ943

We appreciate your interest.

Full scope of information is available for our clients.

Disclaimer

Appl Activ Broa Micr Orac NVII Intel HP I

Ama Alph Aliba AT& Cisco Face JD.co

Viac Walt Berk Visa Mas Gold McD NIKE Star Walt Amg Coca Este Mor John Pfize Prod Peps Unit

Bake

Deer Berk JPM Bank

Barrick Gold Corp

Basic Materials

CA0679011084

USD

26.27

15.67

28.19

25.60

We appreciate your interest.

Full scope of information is available for our clients.

Disclaimer

These Bond Recommendations (hereafter «BR») are provided for information purposes only and for the use by the recipient. This document was produced by Blackfort Capital AG (hereafter «BF») with the greatest of care and to the best of its knowledge and belief. Although information and data contained in this document originate from sources that are deemed to be reliable, no guarantee is offered regarding the accuracy or completeness. Therefore, BF does not accept any liability for losses that might occur through the use of this information. The BR does not purport to contain all of the information that may be required to evaluate all of the factors that would be relevant to a recipient considering entering into any transaction and any recipient hereof should conduct its own investigation and analysis. In addition, the BR includes certain projections and forward-looking statements. Such projections and forward-looking statements are subject to significant business, economic and competitive uncertainties and contingencies, many of which are beyond the control. Accordingly, there can be no assurance that such projections and forward-looking statements will be realised. The actual results may vary from the anticipated results and such variations may be material. No representations or warranties are made as to the accuracy or reasonableness of such assumptions or the projections or forward-looking statements based thereon. This document is expressly not intended for persons who, due to their nationality or place of residence, are not permitted access to such information under local law. It may not be reproduced either in part or in full without the written permission of BF.

11.09

42.23

We appreciate your interest.

Full scope of information is available for our clients.

Disclaimer

Contacts



Blackfort Capital AG · Talstrasse 61 · 8001 Zürich · Switzerland Tel. +41 44 585 78 78 · Fax. +41 44 585 78 70 · info@blackfort.ch · www.blackfort.ch

Disclaimer

These Bond Recommendations (hereafter «BR») are provided for information purposes only and for the use by the recipient. This document was produced by Blackfort Capital AG (hereafter «BF») with the greatest of care and to the best of its knowledge and belief. Although information and data contained in this document originate from sources that are deemed to be reliable, no guarantee is offered regarding the accuracy or completeness. Therefore, BF does not accept any liability for losses that might occur through the use of this information. The BR does not purport to contain all of the information that may be required to evaluate all of the factors that would be relevant to a recipient considering entering into any transaction and any recipient hereof should conduct its own investigation and analysis. In addition, the BR includes certain projections and forward-looking statements. Such projections and forward-looking statements are subject to significant business, economic and competitive uncertainties and contingencies, many of which are beyond the control. Accordingly, there can be no assurance that such projections and forward-looking statements will be realised. The actual results may vary from the anticipated results and such variations may be material. No representations or warranties are made as to the accuracy or reasonableness of such assumptions or the projections or forward-looking statements based thereon. This document is expressly not intended for persons who, due to their nationality or place of residence, are not permitted access to such information under local law. It may not be reproduced either in part or in full without the written permission of BF.

© Blackfort Capital AG. All Rights reserved.

