

## Blackfort Insights 18.03.2021

## The Fed is now behind the curve - US equity markets applause

The Fed is walking on thin ice, but yesterday delivered an even more dovish statement than anticipated. They stated that Inflation might be a temporary phenomenon in 2021 but that is not a worrisome sign. Why is it so? Once the US economy opens, we will see a huge pickup in demand from the consumer. But if the US employment market recovers in a similar way like Australian just did after they have lifted all COVID-19 restrictions, we might be soon back to pre-crisis levels in terms of unemployment rates and there might be a lack of qualified workers. Nobody has this in their forecasts. As UBS chief economists Paul Donovan puts it:

While investors should not extrapolate from a single economy (i.e., Australia), this is a reminder that the pandemic is not a conventional recession-recovery cycle. Renewal in 2021 could be faster than many expect."

In such a case there might be wage pressure ahead of us. But the Fed clearly stated that they will react in real time to economic data. Knowing that data are lagging they deliberately have chosen to get behind the curve. This is dangerous for the mid-term outlook of inflation. An overheating of the US economy gets more likely. The recent two US stimulus packages have reached around 25% of US GDP and this will not only boost the US economy but will also impact the global economy by around 1.5%

The market reacted immediately during the Fed press conference. While the treasury yields have risen all US equity indices have rallied.



**Fig. 1:** The 10-year US treasury yield might rise further.

Gold has risen too; we would reckon that this is due to the expected pickup in inflation and due to technical buy signals. A gold manager whom we follow expects that the consolidation is over, and gold should reach this year USD 2'250, around 30% higher than where we currently trade.



Fig. 2: S&P 500 trades at record levels

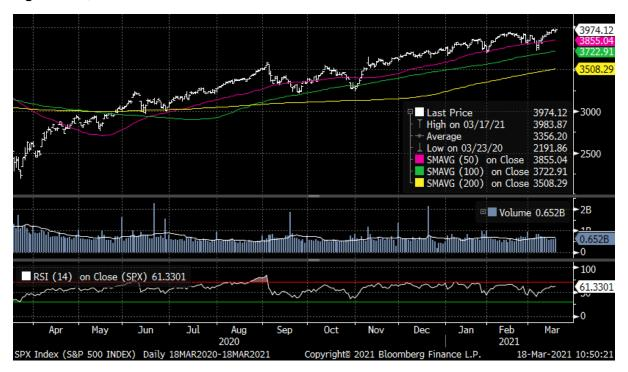
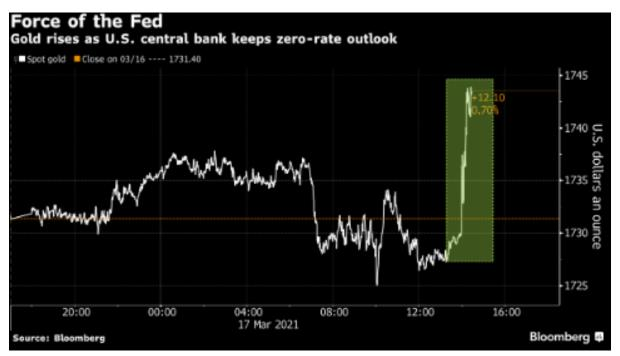


Fig. 4: Gold might restart climbing up due to inflation fears



Seasonality speaks for a further rise of US and global equites in April. But also, there exists the expected pick up in earnings and the likelihood that bottom-up analysts are still underestimating the positive impact of the reopening of the economy.



April is the strongest month of the best 6 month period that we are in. The next 5 months should give you almost 5% (historical) %

2.40%

Average returns

1.20%

53.2%

53.2%

53.2%

53.2%

53.2%

53.2%

53.2%

53.2%

53.2%

53.2%

53.2%

53.2%

53.2%

53.2%

53.2%

53.2%

53.2%

53.2%

53.2%

53.2%

53.2%

53.2%

53.2%

53.2%

53.2%

53.2%

53.2%

53.2%

53.2%

53.2%

53.2%

53.2%

53.2%

53.2%

53.2%

53.2%

53.2%

53.2%

53.2%

53.2%

53.2%

53.2%

53.2%

53.2%

53.2%

53.2%

53.2%

53.2%

53.2%

53.2%

53.2%

53.2%

53.2%

53.2%

53.2%

53.2%

53.2%

53.2%

53.2%

53.2%

53.2%

53.2%

53.2%

53.2%

53.2%

53.2%

53.2%

53.2%

53.2%

53.2%

53.2%

53.2%

53.2%

53.2%

53.2%

53.2%

53.2%

53.2%

53.2%

53.2%

53.2%

53.2%

53.2%

53.2%

53.2%

53.2%

53.2%

53.2%

53.2%

53.2%

53.2%

53.2%

53.2%

53.2%

53.2%

53.2%

53.2%

53.2%

53.2%

53.2%

53.2%

53.2%

53.2%

53.2%

53.2%

53.2%

53.2%

53.2%

53.2%

53.2%

53.2%

53.2%

53.2%

53.2%

53.2%

53.2%

53.2%

53.2%

53.2%

53.2%

53.2%

53.2%

53.2%

53.2%

53.2%

53.2%

53.2%

53.2%

53.2%

53.2%

53.2%

53.2%

53.2%

53.2%

53.2%

53.2%

53.2%

53.2%

53.2%

53.2%

53.2%

53.2%

53.2%

53.2%

53.2%

53.2%

53.2%

53.2%

53.2%

53.2%

53.2%

53.2%

53.2%

53.2%

53.2%

53.2%

53.2%

53.2%

53.2%

53.2%

53.2%

53.2%

53.2%

53.2%

53.2%

53.2%

53.2%

53.2%

53.2%

53.2%

53.2%

53.2%

53.2%

53.2%

53.2%

53.2%

53.2%

53.2%

53.2%

53.2%

53.2%

53.2%

53.2%

53.2%

53.2%

53.2%

53.2%

53.2%

53.2%

53.2%

53.2%

53.2%

53.2%

53.2%

53.2%

53.2%

53.2%

53.2%

53.2%

53.2%

53.2%

53.2%

53.2%

53.2%

53.2%

53.2%

53.2%

53.2%

53.2%

53.2%

53.2%

53.2%

53.2%

53.2%

53.2%

53.2%

53.2%

53.2%

53.2%

53.2%

53.2%

53.2%

53.2%

53.2%

53.2%

53.2%

53.2%

53.2%

53.2%

53.2%

53.2%

53.2%

53.2%

53.2%

53.2%

53.2%

53.2%

53.2%

53.2%

53.2%

53.2%

53.2%

53.2%

53.2%

53.2%

53.2%

53.2%

53.2%

53.2%

53.2%

53.2%

53.2%

53.2%

53.2%

53.2%

53.2%

53.2%

53.2%

53.2%

53.2%

53.2%

53.2%

53.2%

53.2%

53.2%

53.2%

53.2%

53.2%

53.2%

Fig. 5: Seasonality speaks for April: BoAM expects higher equity markets

We would add that due to the combination of global fiscal stimulus its impact on global EPS might boost equity markets even higher.

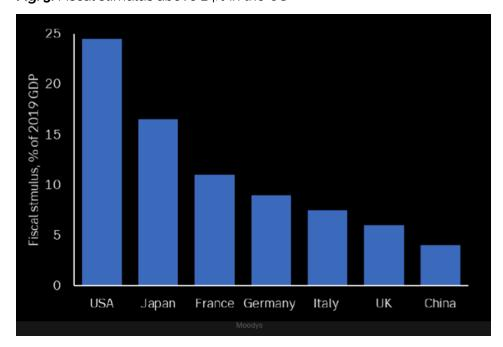


Fig. 5: Fiscal stimulus above 24% in the US



Due to this fiscal and monetary stimulus the risk for an overheating of the economy has significantly risen.

This is mirrored in rising government bond yields and a shrinking amount of negative yielding global debt.

Fig. 6: Global negative yield debt has decreased since the beginning of 2021



But most western economies cannot finance their debt burden if government yields rise much further. Therefore, the ECB has announced to influence the yield levels by their pandemic bond buying program. Japan already controls its yield curve. And the Fed? Officially they only stated that their bond buying program will last until inflation is above 2% and full employment is reached. However, we would not be surprised to find with hindsight that also the Fed has tried to lower treasury yields via its bond purchases.

What it all means is that equity and probably gold prices will go higher. Government bonds and IG corporates will continue to deliver low or even negative returns. Corporate non-investment grade bonds should not see any significant spread widening as the economy improves, but they might adjust their price levels (i.e., higher yields) in comparison to IG bonds.

We must add that risks are getting bigger not only on the economic side but also on the geopolitical agenda. China and Russia are the new targets of the USA and this might cause more market volatility down the road.

## Join us:











Disclaimer: This Blackfort Insights (hereafter «BI») is provided for information purposes only. This document was produced by Blackfort Capital AG (hereafter «BF») with the greatest care and to the best of its knowledge and belief. Although information and data contained in this document originate from sources that are deemed to be reliable, no quarantee is offered regarding the accuracy or completeness. Therefore, BF does not accept any liability for losses that might occur using this information. BI does not purport to contain all the information that may be required to evaluate all the factors that would be relevant for entering into any transaction and anyone hereof should conduct their own investigation and analysis. In addition, the BI includes certain projections and forward-looking statements. Such projections and forward-looking statements are subject to significant business, economic and competitive uncertainties and contingencies, many of which are beyond the control. Accordingly, there can be no assurance that such projections and forward-looking statements will be actualized. The real results may vary from the anticipated results and such variations may be material. No representations or warranties are made as to the accuracy, or reasonableness of such assumptions, or the projections, or forward-looking statements based thereon. This document is expressly not intended for persons who, due to their nationality or place of residence, are not permitted to access such information under local law. It may not be reproduced either in part or in full without the written permission of BF.

© Blackfort Capital AG. All Rights reserved.